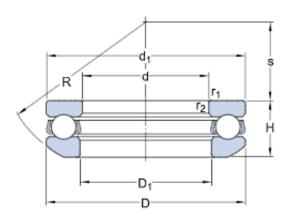


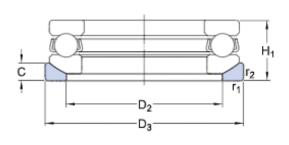
53220 Thrust ball bearings, single direction

Thrust ball bearings, single direction

Bearing data Tolerances, table 1 Bearing interfaces
Seat tolerances for standard conditions,
Tolerances and resultant fit

Technical specification



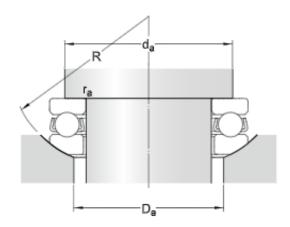


DIMENSIONS

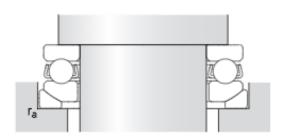
d	100 mm Bore diamet	
D	150 mm Outside diame	
Н	40.9 mm	Height
H ₁	45 mm Height bearing including seat wash	
d_1	≈ 150 mm	Outside diameter shaft washer
D_1	≈ 103 mm	Inner diameter housing washer
D_2	125 mm	Inner diameter sphered seat washer
D3	155 Outside diameter sphered housing washer	
С	14 mm	Height sphered housing washer
R	112 mm	Radius sphered housing washer
S	52 mm	Centre height housing washer sphere
r _{1,2}	min. 1.1 mm	Chamfer dimension washer

ABUTMENT DIMENSIONS





d _a min. 130 mm	Abutment diameter shaft
D ₂ max. 125 mm	Abutment diameter housing
r _a max. 1 mm	Fillet radius



CALCULATION DATA

С	119 kN	Basic dynamic load rating
C_0	325 kN	Basic static load rating
P_{u}	10.8 kN	Fatigue load limit
	1 700 r/min	Reference speed
	2 400 r/min	Limiting speed
А	0.62	Minimum load factor

MASS

2.7 kg	Mass bearing (including seat washer where applicable)

ASSOCIATED PRODUCTS

